

Dayton Spackman

# **Tool Name**

Last Updated:

Extension Team: Plant Science Tool Version:

Contact Email: djs5487@gmail.com

Website:

Author:

# **Description:**

This report provides independent and unbiased information for the evaluation of commercial corn grain and silage hybrids available in Pennsylvania. The corn hybrid evaluation program provides farmers, seed corn companies and university personnel with information on the relative performance of corn hybrids gorwn under Pennsylvania conditions. It should be used to supplement other sources of information, such as seed industry performance tests, other independent testing data, and on-farm performance records, when making hybrid selection decisions.

# **User Instructions:**

The "Background" tab provides information specific to each trial location. This information is useful to evaluate selected hybrids on your farm under your growing conditions and practices. The "Table" tab contains all the data needed to make a final determination of the proper hybrids for your operation. The first factor to consider when using this report is hybrid maturity. Moisture or dry matter is a good indicator of hybrid maturity. Hybrids with lower moisture or high dry matter are generally adapted to shorter season environments. Identify hybrids in the list that you know are adapted to your area. Then, select hybrids based on the qualities you are looking for on your operation. For grain, high yielding hybrids should be selected based on moisture and maturity. Silage has many quality factors that will vary from farm to farm. Dry matter is a good place to start when selecting a silage hybrid, but working with a nutritionist will help determine what forage qualities will be best for your operation. We do not recommend using data from a single site, even if it is close to your farm, to make hybrid selection choices. It is best to use data averaged over multiple locations. The last tab "Trait Key" contains all the commercial designation of individual traits. The "Table" tab will provide the company specific nomenclature, but the "Trait Key" will give a more in depth explanation of these traits.

## References:

This report is prepared by: Alex Hristov (PSU Animal Sciences), Sergio Francisco (PSU Animal Sciences), Chris Canale (Cargill), Hanna Wells(PSU Plant Science), Dayton Spackman (PSU Plant Science), Charlie White (PSU Plant Science)

# Acknowledgement of Risk:

This tool is provided for general informational purposes only and The Pennsylvania State University shall have no liability whatsoever for the use of or reliance on this tool.

# 2023 PDMP/PSU Corn Silage Hybrid Performance Trial Results

Prepared by: Alex Hristov (PSU Animal Sciences), Sergio Francisco (PSU Animal Sciences), Chris Canale (Cargill), Hanna Wells(PSU Plant Science), Dayton Spackman (PSU Plant Science), Charlie White (PSU Plant Science)

Produced in cooperation with the Professional Dairy Managers of Pennsylvania (PDMP).

Visit Penn State's College of Agricultural Sciences on the Web: www.cas.psu.edu

Penn State College of Agricultural Sciences research, extension, and resident education programs are funded in part by Pennsylvania counties, the Commonwealth of Pennsylvania, and the U.S. Department of Agriculture.

This publication is available in alternative media on request. The Pennsylvania State University is committed to the policy that all persons shall have equal access to programs, facilities, admission, and employment without regard to personal characteristics not related to ability, performance, or qualifications as determined by University policy or by state or federal authorities. It is the policy of the University to maintain an academic and work environment free of discrimination, including harassment. The Pennsylvania State University prohibits discrimination and harassment against any person because of age, ancestry, color, disability or handicap, national origin, race, religious creed, sex, sexual orientation, or veteran status. Discrimination or harassment against faculty, staff, or students will not be tolerated at The Pennsylvania State University. Direct all inquiries regarding the nondiscrimination policy to the Affi rmative Action Director, The Pennsylvania State University, 328 Boucke Building, University Park, PA 16802-5901, Tel 814-865-4700/V, 814-863-1150/TTY.

Where trade names appear, no discrimination is intended, and no endorsement by Penn State Cooperative Extension is implied

c The Pennsylvania State University 2015

# Penn State/PDMP Corn Silage Hybrid Testing Program 2023 Combined Late Season Report from Chester, Juniata, and Lancaster Counties



Notes: SEE INDIVIDUAL LOCATION REPORT

Cooperators: Walmoore Holsteins Inc., Reinford Farms, and Southeast Agricultural Research Center

·	e noisteilis IIIc., Keiilio	,		J				NIRS <sup>3</sup>				FDMS <sup>4</sup>		WC⁵				
					Dry	Crude						uNDF	NDFD		Fresh	ОМ	DOM	
			Relative	Pop.	Matter	Protein	Lignin	Ash	Starch	TFA	NDFom	240 hr	30	IVSD	Yield	Yield	Yield	OMD
Brand	Hybrid	Traits <sup>1</sup>	Maturity	Plants/ac	% <sup>2</sup>	%DM	%DM	%DM	%DM	%DM	%DM	%DM	%NDF	%Starch <sup>6</sup>	tons/ac <sup>7</sup>	tons/ac <sup>8</sup>	tons/ac <sup>9</sup>	% <sup>10</sup>
111-114 day hybrids																		
Seed Consultants	SC1134AM	1	113	34,000	38.0	7.8	2.8	2.5	43.8	2.7	31.4	10.9	51.5	52.7	22.7	7.8	4.3	56.1
Pioneer	P14830Q	28	114	34,000	37.6	7.9	2.7	2.6	44.9	2.8	30.9	10.2	53.1	52.9	22.9	7.8	4.4	56.7
Mid-Atlantic	MA5144D	14	114	33,994	37.5	7.6	2.9	2.5	41.8	2.6	33.2	11.9	50.0	55.5	24.8	8.5	4.8	56.8
Channel	212-40VT4PRIB	46	112	34,000	37.4	7.3	2.8	2.1	44.7	2.8	30.8	10.9	49.8	55.3	24.7	8.4	4.7	56.7
Revere Seed	1307 TCRIB	37	113	34000	37.3	7.5	3.4	2.5	41.0	2.5	35.4	13.4	47.6	55.4	21.4	7.3	4	55.5
Kings Agriseeds	RT 61T99-D2	15	111	34,000	36.9	8.0	3.1	2.6	40.0	2.4	34.7	12.3	49.8	52.7	20.4	7.0	3.8	55.3
Growmark FS	FS 6306T RIB	37	113	34,006	36.9	7.6	3.4	2.6	40.7	2.6	35.0	13.1	48.1	55.0	21.7	7.4	4.1	55.5
Growmark FS	FS 6202V RIB	43	112	33,278	36.2	7.6	3.0	2.4	40.8	2.8	32.3	12.0	48.8	54.8	22.6	7.7	4.3	56.2
Dekalb	DKC64-44RIB	32	114	34,000	36.1	7.9	3.0	2.2	40.6	2.6	34.1	12.2	50.2	55.2	22.1	7.6	4.3	56.7
Masters Choice	MCT6367-D	15	113	33,556	35.8	7.2	3.1	2.4	41.4	2.7	33.5	12.2	49.4	56.6	20.2	6.9	3.9	56.9
Hubner	H6755RCSS	32	114	33,556	35.8	7.5	3.0	2.4	42.8	2.8	33.5	12.1	50.5	57.5	22.6	7.7	4.4	58.0
Dekalb	DKC61-80RIB	32	111	33,995	35.7	7.5	3.3	2.1	40.2	2.6	34.6	13.0	48.4	57.3	22.7	7.8	4.4	57.0
Brevant	B12F08Q	28	112	34,000	35.7	8.0	2.8	2.1	43.0	2.7	31.2	11.2	50.3	53.3	24.2	8.3	4.6	56.1
Seed Consultants	SC1112AM	1	111	34,000	35.6	7.7	3.1	2.8	41.5	2.6	34.1	12.2	50.7	55.6	22.8	7.8	4.4	57.0
Mid-Atlantic	MA5124VIP3110	12	112	34,000	35.5	7.5	3.3	2.5	42.2	2.8	32.7	13.0	46.2	52.7	22.9	7.8	4.2	54.0
Growmark FS	FS 6424V RIB	43	114	34,000	35.5	7.8	3.5	2.4	35.7	2.4	36.8	14.2	47.4	55.2	22.5	7.7	4.3	55.3
Seed Consultants	SC1122Q	28	112	33,985	35.4	7.6	2.9	2.3	41.7	2.6	33.3	11.8	50.8	55.8	22.4	7.7	4.4	57.1
Dekalb	DKC61-40RIB	32	111	34,000	35.3	7.8	3.0	2.4	43.0	2.7	32.8	11.6	50.5	54.8	22.2	7.6	4.3	56.6
Kings Agriseeds	RT 64T39-D1	14	114	33,056	34.9	7.5	3.3	2.7	38.0	2.4	36.3	13.7	49.2	56.2	22.8	7.8	4.4	56.5
			111-114	lay means	35.8	7.7	3.1	2.4	40.8	2.6	33.9	12.5	49.3	55.2	22.3	7.6	4.3	56.3
115-118 day hybrids																		
Revere Seed	1524 DV	15	115	34,000	38.2	7.3	2.8	2.2	45.1	2.5	31.6	11.2	48.9	56.2	20.9	7.2	4.1	56.7
Growmark FS	FS 6595V RIB	43	115	34,000	36.7	7.9	3.1	2.2	38.9	2.5	35.7	12.6	50.8	54.4	23.6	8.1	4.5	56.4
**Dekalb	DKC115-81RIB	33	115	34,055	36.4	7.8	3.1	2.6	41.3	2.5	33.8	12.1	49.7	51.1	24.0	8.2	4.4	54.4
Seed Consultants	SC1183AM	1	118	33,556	36.4	7.5	2.8	2.3	42.2	2.7	32.0	11.1	51.6	54.7	23.9	8.2	4.7	57.0
Mid-Atlantic	MA5161DV	14	116	34,000	36.2	7.7	3.0	2.6	39.8	2.3	34.2	11.8	50.0	55.6	23.3	7.9	4.5	56.8
Revere Seed	1839 TCRIB	37	118	34,000	36.2	7.4	3.4	2.4	40.6	2.7	35.5	13.4	48.0	57.1	22.3	7.6	4.2	56.6
Seed Consultants	SC1154AM	1	115	34,000	35.9	8.0	2.7	2.5	39.9	2.6	33.1	10.4	55.1	51.7	23.6	8.0	4.6	57.1
Chemgro	7539D4Z	14	115	34,000	35.7	7.5	3.1	2.5	39.4	2.4	35.3	12.6	50.2	56.9	22.9	7.8	4.5	57.3
Channel	215-99STXRIB	32	115	34,000	35.2	7.4	3.5	2.1	38.9	2.6	36.4	14.2	46.9	55.6	23.2	7.9	4.4	55.3
Agrigold	A645-16	32	115	34,000	35.1	7.9	3.1	2.2	38.1	2.5	35.2	12.6	50.3	54.8	22.0	7.5	4.3	56.7
Chemgro	7789RSX	32	117	34,000	35.0	7.7	3.0	2.2	39.5	2.7	34.7	12.4	51.1	57.5	22.7	7.8	4.5	58.2
Pioneer	P17677Q	28	117	34,000	34.7	8.0	3.3	2.9	38.3	2.5	36.1	12.9	51.3	56.2	25.2	8.6	4.9	57.6
Pine Creek Seed	R6812GT	9	118	34,000	34.3	8.1	3.3	2.7	36.4	2.4	36.6	13.1	50.0	52.5	22.1	7.5	4.2	55.4
Agrigold	A647-35	15	117	34,000	33.5	7.9	3.0	2.7	40.0	2.5	33.2	12.0	50.5	55.0	21.8	7.4	4.2	56.9
**Channel	215-15SSPRIB	35	115	34,055	33.4	7.6	3.4	3.1	36.0	2.5	36.9	13.7	49.5	57.4	23.0	7.8	4.5	57.5
Dekalb	DKC67-66RIB	32	117	33,756	32.6	7.6	3.8	2.4	35.5	2.4	38.2	15.5	45.1	55.7	22.4	7.7	4.2	54.4
			115-118	lay means	35.6	7.7	3.1	2.4	40.1	2.6	34.4	12.5	49.6	55.2	22.6	7.7	4.3	56.4

Overall Mean	35.8	7.7	3.1	2.4	40.5	2.6	34.1	12.4	49.8	55.1	22.7	7.8	4.4	56.4
LSD(0.1)	1.9	0.3	0.3	0.3	2.8	0.2	2.5	1.3	1.3	2.9	1.8	0.6	0.4	1.5
CV%	6.5	4.1	10.6	15.3	8.4	7.4	9.0	12.3	3.3	6.5	9.9	10.1	10.1	3.3

**Traits:** See tab "Trait Key" for individual trait designation.

FDMS: In 2022 Cumberland Valley Analytical Services introduced a new in vitro fiber digestibility system, called Feed Degradation Modeling System (FDMS), to predict NDFD for all major forage classes, including

WC: Wet Chemistry

<sup>6</sup> IVSD: Starch digestibiliy (% of starch) is analyzed by an in vitro wet chemistry method on samples ground through a 1-mm screen and incubated for 4 hours (IVSD).

Fresh Yield: Silage yields are expressed on a 35 percent DM basis; all other parameters are expressed on a dry matter basis.

OM Yield: Silage yield (tons/ac) expressed on an organic matter (OM) basis.

DOM Yield: Yield of digestible organic matter.

<sup>10</sup> OMD: Organic Matter Digestibility - Please see "OMD Story" tab for information on how to use this column

NS = Not Significant

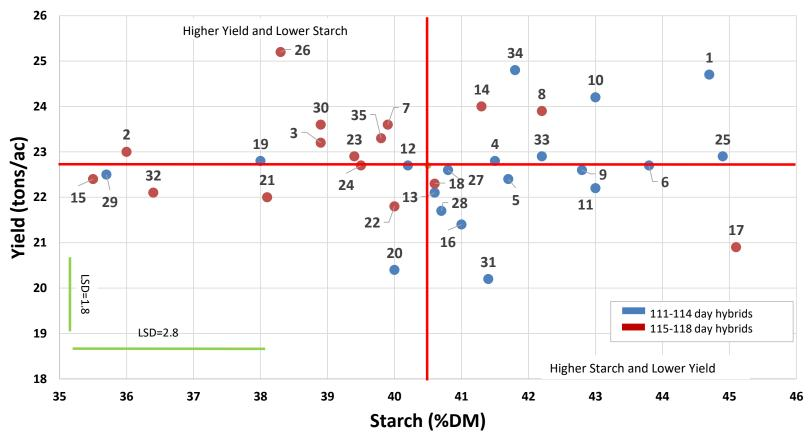
Prepared by: Alex Hristov (PSU Animal Sciences), Sergio Francisco (PSU Animal Sciences), Chris Canale (Cargill), Hanna Wells(PSU Plant Science), Dayton Spackman (PSU Plant Science), Charlie White (PSU Plant Science)

<sup>&</sup>lt;sup>2</sup> **Dry Matter:** Tables are sorted by dry matter. *Avoid making comparisons with hybrids that differ significantly in dry matter.* 

NIRS: Near Infrared Spectroscopy

<sup>\*\*</sup> Entries were only planted at one location, but averages have been statistically adjusted to allow comparisons with entries planted at all sites

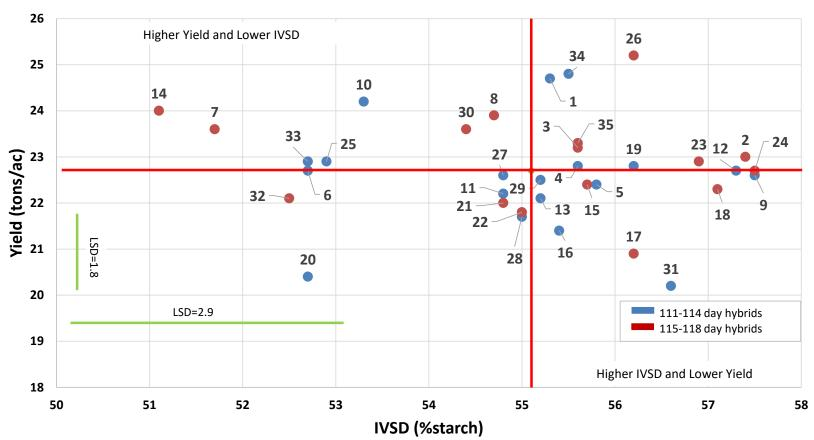
Yield (tons/ac) and Starch (%DM)



\*How to use this chart: This chart can be used to determine yield (tons/ac) and starch(%DM) of corn silage hybrids. The horizontal line represents the starch mean in this group of data. The vertical line represents the fresh yield mean in this group of data. Each point represents a data point that reflects fresh yield to starch. The number beside the data point can be referenced to the hybrid name located within the legend. The LSD lines represent differences between hybrids 34.)Mid-Atlantic MA5144D that are significantly different at the 0.1 level. These lines can be moved around within the plot of data.

- 1.)Channel 212-40VT4PRIB
- 2.)\*Channel 215-15SSPRIB
- 3.)Channel 215-99STXRIB
- 4.) Seed Consultants SC1112AM
- 5.) Seed Consultants SC1122Q
- 6.) Seed Consultants SC1134AM
- 7.) Seed Consultants SC1154AM
- 8.) Seed Consultants SC1183AM
- 9.) Hubner H6755RCSS
- 10.)Brevant B12F08Q
- 11.) Dekalb DKC61-40RIB
- 12.) Dekalb DKC61-80RIB
- 13.) Dekalb DKC64-44RIB
- 14.)\*Dekalb DKC115-81RIB
- 15.) Dekalb DKC67-66RIB
- 16.) Revere Seed 1307 TCRIB
- 17.)Revere Seed 1524 DV
- 18.) Revere Seed 1839 TCRIB
- 19.) Kings Agriseeds RT 64T39-D1
- 20.) Kings Agriseeds RT 61T99-D2
- 21.) Agrigold A645-16
- 22.) Agrigold A647-35
- 23.)Chemgro 7539D4Z
- 24.)Chemgro 7789RSX
- 25.)Pioneer P14830Q
- 26.)Pioneer P17677Q
- 27.) Growmark FS FS 6202V RIB
- 28.) Growmark FS FS 6306T RIB
- 29.) Growmark FS FS 6424V RIB
- 30.) Growmark FS FS 6595V RIB
- 31.) Masters Choice MCT6367-D
- 32.)Pine Creek Seed R6812GT
- 33.)Mid-Atlantic MA5124VIP3110
- 35.)Mid-Atlantic MA5161DV

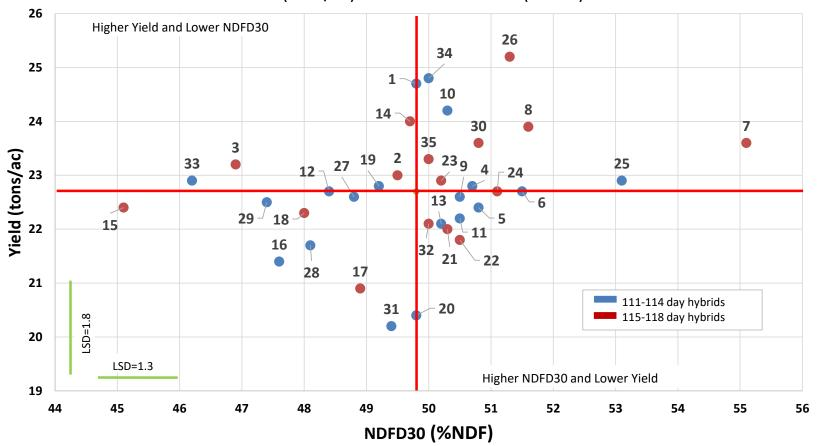
Yield (tons/ac) and IVSD (%starch)



\*How to use this chart: This chart can be used to determine yield (tons/ac) and IVSD(%starch) of corn silage hybrids. The horizontal line represents the IVSD mean in this group of data. The vertical line represents the fresh yield mean in this group of data. Each point represents a data point that reflects fresh yield to IVSD. The number beside the data point can be referenced to the hybrid name located within the legend. The LSD lines represent differences between hybrids that are significantly different at the 0.1 level. These lines can be moved around within the plot of data.

- 1.)Channel 212-40VT4PRIB
- 2.)\*Channel 215-15SSPRIB
- 3.)Channel 215-99STXRIB
- 4.) Seed Consultants SC1112AM
- 5.) Seed Consultants SC1122Q
- 6.) Seed Consultants SC1134AM
- 7.) Seed Consultants SC1154AM
- 8.) Seed Consultants SC1183AM
- 9.) Hubner H6755RCSS
- 10.)Brevant B12F08Q
- 11.)Dekalb DKC61-40RIB
- 12.) Dekalb DKC61-80RIB
- 13.)Dekalb DKC64-44RIB
- 14.)\*Dekalb DKC115-81RIB
- 15.)Dekalb DKC67-66RIB
- 16.)Revere Seed 1307 TCRIB
- 17.)Revere Seed 1524 DV
- 18.)Revere Seed 1839 TCRIB
- 19.) Kings Agriseeds RT 64T39-D1
- 20.) Kings Agriseeds RT 61T99-D2
- 21.) Agrigold A645-16
- 22.) Agrigold A647-35
- 23.)Chemgro 7539D4Z
- 24.)Chemgro 7789RSX
- 25.)Pioneer P14830Q
- 26.)Pioneer P17677Q
- 27.)Growmark FS FS 6202V RIB
- 28.) Growmark FS FS 6306T RIB
- 29.) Growmark FS FS 6424V RIB
- 30.) Growmark FS FS 6595V RIB
- 31.) Masters Choice MCT6367-D
- 32.)Pine Creek Seed R6812GT
- 33.)Mid-Atlantic MA5124VIP3110
- 55. JIVIIU-ALIAIILIC IVIA5124VIF5110
- 34.)Mid-Atlantic MA5144D
- 35.)Mid-Atlantic MA5161DV

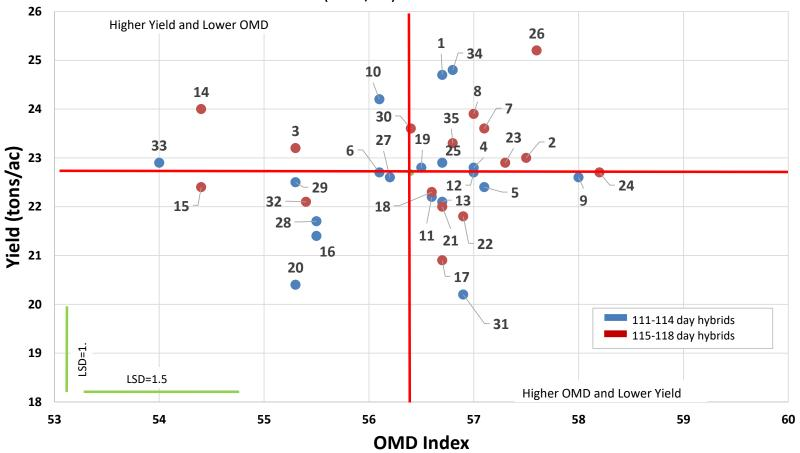
Yield (tons/ac) and FDMS NDFD30 (%NDF)



\*How to use this chart: This chart can be used to determine yield (tons/ac) and FDMS NDFD30 (%NDF) of corn silage hybrids. The horizontal line represents the NDFD30 mean in this group of data. The vertical line represents the fresh yield mean in this group of data. Each point represents a data point that reflects fresh yield to NDFD30. The number beside the data point can be referenced to the hybrid name located within the legend. The LSD lines represent differences between hybrids that are significantly different at the 0.1 level. These lines can be moved around within the plot of data.

- 1.)Channel 212-40VT4PRIB
- 2.)\*Channel 215-15SSPRIB
- 3.) Channel 215-99STXRIB
- 4.) Seed Consultants SC1112AM
- 5.) Seed Consultants SC1122Q
- 6.) Seed Consultants SC1134AM
- 7.) Seed Consultants SC1154AM
- 8.) Seed Consultants SC1183AM
- 9.) Hubner H6755RCSS
- 10.)Brevant B12F08Q
- 11.)Dekalb DKC61-40RIB
- 12.) Dekalb DKC61-80RIB
- 13.)Dekalb DKC64-44RIB
- 14.)\*Dekalb DKC115-81RIB
- 15.) Dekalb DKC67-66RIB
- 16.)Revere Seed 1307 TCRIB
- 17.)Revere Seed 1524 DV
- 18.)Revere Seed 1839 TCRIB
- 19.)Kings Agriseeds RT 64T39-D1
- 20.) Kings Agriseeds RT 61T99-D2
- 21.) Agrigold A645-16
- 22.) Agrigold A647-35
- 23.)Chemgro 7539D4Z
- 24.)Chemgro 7789RSX
- 25.)Pioneer P14830Q
- 26.)Pioneer P17677Q
- 27.) Growmark FS FS 6202V RIB
- 28.) Growmark FS FS 6306T RIB
- 29.) Growmark FS FS 6424V RIB
- 30.) Growmark FS FS 6595V RIB
- 31.) Masters Choice MCT6367-D
- 32.)Pine Creek Seed R6812GT
- \_\_\_\_\_\_\_
- 33.)Mid-Atlantic MA5124VIP3110
- 34.)Mid-Atlantic MA5144D
- 35.)Mid-Atlantic MA5161DV

Yield (tons/ac) and OMD Index



\*How to use this chart: This chart can be used to determine yield (tons/ac) and the OMD Index of corn silage hybrids. The horizontal line represents the OMD Index mean in this group of data. The vertical line represents the fresh yield mean in this group of data. Each point represents a data point that reflects fresh yield to the OMD Index. The number beside the data point can be referenced to the hybrid name located within the legend. The LSD lines represent differences between hybrids that are significantly different at the 0.1 level. These lines can be moved around within the plot of data.

- 1.)Channel 212-40VT4PRIB
- 2.)\*Channel 215-15SSPRIB
- 3.)Channel 215-99STXRIB
- 4.) Seed Consultants SC1112AM
- 5.) Seed Consultants SC1122Q
- 6.) Seed Consultants SC1134AM
- 7.)Seed Consultants SC1154AM
- 8.)Seed Consultants SC1183AM
- 9.) Hubner H6755RCSS
- 10.)Brevant B12F08Q
- 10./bicvant biziooq
- 11.)Dekalb DKC61-40RIB
- 12.) Dekalb DKC61-80RIB
- 13.)Dekalb DKC64-44RIB
- 14.)\*Dekalb DKC115-81RIB
- 15.) Dekalb DKC67-66RIB
- 16.)Revere Seed 1307 TCRIB
- 17.)Revere Seed 1524 DV
- 18.)Revere Seed 1839 TCRIB
- 19.) Kings Agriseeds RT 64T39-D1
- 20.)Kings Agriseeds RT 61T99-D2
- 21.) Agrigold A645-16
- 22.)Agrigold A647-35
- 23.)Chemgro 7539D4Z
- 24.)Chemgro 7789RSX
- 25.)Pioneer P14830Q
- 26.)Pioneer P17677Q
- 27.) Growmark FS FS 6202V RIB
- 28.) Growmark FS FS 6306T RIB
- 29.) Growmark FS FS 6424V RIB
- 30.) Growmark FS FS 6595V RIB
- 31.) Masters Choice MCT6367-D
- 32.)Pine Creek Seed R6812GT
- 33.)Mid-Atlantic MA5124VIP3110
- 34.)Mid-Atlantic MA5144D
- 35.)Mid-Atlantic MA5161DV

Handy BT Trait Table - https://www.texasinsects.org/uploads/4/9/3/0/49304017/bttraittable feb 2023.pdf

	Handy	Handy BT Trait Table - https://www.texasinsects.org/uploads/4/9/3/0/49304017/bttraittable_feb_2023.pdf    Toxins in package**** Font   Resistance cases   Non-Bt														
Trait ID #	Trait packages, listed A-Z = former name if applicable	Bag-Tag code	Toxins in package**** Font type denotes target Caterpillar or rootworm	BCW	CEW	ЕСВ	FAW	SB	SCB	SWCB	TAW	WBC	CRW	Resistance cases for all Bts in package	Non-Bt refuge, cornbelt	Herbicide tolerance
0	Conventional	***	0.441.0.45											CENT 2414 1410C	F0( : 1	CIV. II
1	AcreMax	AM	Cry1Ab - Cry1F	Х	х	Х	х	х	Х	х				CEW FAW WBC NCR WCR	5% in bag	GLY LL
2	AcreMax CRW	AMRW	Cry34Ab1 - Cry35Ab1										х	NCK WCK	10% in bag	GLY LL
3	AcreMax1	AM1	Cry1F - <i>Cry34Ab1 - Cry35Ab1</i>	х		х	х	х	х	х			x	ECB FAW NCR SWCB WBC WCR	10% in bag 20% ECB	GLY LL
4	AcreMax Leptra	AML	Cry1Ab - Cry1F - Vip3A	х	х	х	х	Х	х	х	х	х		CEW FAW WBC	5% in bag	GLY LL
5	AcreMax TRIsect	AMT	Cry1Ab - Cry1F - mCry3A	х	х	х	х	х	х	х			х	WCR	10% in bag	GLY LL
6	AcreMax Xtra	AMX	Cry1Ab - Cry1F - Cry34Ab1 - Cry35Ab1	х	х	х	х	х	х	х			х	CEW FAW NCR WBC WCR CEW FAW WBC	10% in bag	GLY LL
7	AcreMax Xtreme	AMXT	Cry1Ab - Cry1F - Cry34Ab1 - Cry35Ab1 - mCry3A	x	х	х	х	х	х	х			х	WCR	5% in bag	GLY LL
8	Agrisure 3010	3010	Cry1Ab		х	х			х	х				CEW	20%	GLY LL
9 10	Agrisure 3000 GT & 3011A Agrisure Above = Agrisure 3120EZ	3000GT 3011A AA	Cry1Ab - mCry3A Cry1Ab - Cry1F	х	x	x	х	х	x	x x			Х	CEW WCR CEW FAW WBC	20% 5% in bag	GLY LL  GLY LL - check bag
11			Cry1Ab - Cry1F - Cry34Ab1 -										.,	CEW FAW WBC		
	Agrisure Total = Agrisure 3122EZ	AT	Cry35Ab1 - mCry3A	Х	х	х	Х	х	х	х			Х	WCR	5% in bag	GLY LL - check bag
12	Agrisure Viptera 3110 Agrisure Viptera 3111	3110 3111	Cry1Ab - Vip3A Cry1Ab - Vip3A - <i>mCry3A</i>	X	x	x	X	x	x	x x	X	x	х	WCR	20%	GLY LL GLY LL
14	Duracade = AgrisureDuracade 5122EZ	D	Cry1Ab - Cry1F - eCry3.1Ab -	х	х	х	х	х	х	х			х	CEW FAW WBC	5% in bag	GLY LL - check bag
	Duracade Viptera = AgrisureDuracade		mCry3A Cry1Ab - Cry1F - Vip3A -		^		^	_	^	^			^	WCR	370 III bug	CET CHECK BU
15	5222EZ  Duracade Viptera Z3 =	DV	<i>eCry3.1Ab - mCry3A</i> Cry1Ab - Cry1A.105 - Cry2Ab2 -	х	х	х	х	х	х	х	х	х	х	WCR	5% in bag	GLY LL - check bag
16	AgrisureDuracade 5332EZ	DVZ	Vip3A - eCry3.1Ab - mCry3A	х	х	х	х	х	х	х	х	х	х	WCR	5% in bag	GLY LL - check bag
17	Herculex I	HXI	Cry1F	x		х	x	х	х	х				ECB FAW SWCB	20%	GLY LL
			•	×		×	х	X	Х	×				WBC		
18	Herculex RW	HXRW	Cry34Ab1 - Cry35Ab1										Х	NCR WCR	20%	GLY LL
19	Herculex XTRA	HXX	Cry1F - Cry34Ab1 - Cry35Ab1	x		х	х	х	х	х			х	ECB FAW NCR SWCB WBC WCR	20%	GLY LL
20		VIID	0.441.0.45												F0/	CIV. II
20	Intrasect	YHR	Cry1Ab - Cry1F	Х	Х	х	Х	Х	х	Х				CEW FAW WBC	5%	GLY LL
21	Intrasect TRIsect	CYHR	Cry1Ab - Cry1F - mCry3A	х	Х	х	Х	х	х	х			Х	WCR	20%	GLY LL
22	Intrasect Xtra	YXR	Cry1Ab - Cry1F - Cry34Ab1 - Cry35Ab1	x	х	х	х	х	х	х			х	CEW FAW NCR WBC WCR	20%	GLY LL
23	Intracact Vtrama	CYXR	Cry1Ab - Cry1F - Cry34Ab1 -	.,	.,	х	.,	х	х	х			.,	CEW FAW WBC	5%	GLY LL
	Intrasect Xtreme		Cry35Ab1 - mCry3A	Х	х		х	<u> </u>					Х	WCR		
24 25	Leptra Powercore	VYHR PW	Cry1Ab - Cry1F - Vip3A Cry1A.105 - Cry2Ab2 - Cry1F	X	X X	x	X X	X	X	x x	Х	Х		CEW WBC	5% 5%	GLY LL GLY LL
26	Powercore Refuge Advanced	PWRA	Cry1A.105 - Cry2Ab2 - Cry1F	х	х	х	х	х	х	х				CEW WBC	5% in bag	GLY LL
27	Powercore Enlist Refuge Advanced	PWE	Cry1A.105 - Cry2Ab2 - Cry1F	x	х	х	х	х	х	x				CEW WBC	5% in bag	GLY LL 2,4-D fops
28	QROME	Q	Cry1Ab - Cry1F - Cry34Ab1 - Cry35Ab1 - mCry3A	х	х	х	х	х	х	х			х	CEW FAW WBC WCR	5% in bag	GLY LL
29	SmartStax	SS, SX	Cry1A.105 - Cry2Ab2 - Cry1F - Cry3Bb1 - Cry34Ab1 - Cry35Ab1	х	х	х	x	x	х	х			х	CEW NCR WBC WCR	5%	GLY LL
30	SmartStax Refuge Advanced	SXRA	Cry1A.105 - Cry2Ab2 - Cry1F - Cry3Bb1 - Cry34Ab1 - Cry35Ab1	х	х	х	х	х	х	х			х	CEW NCR WBC WCR	5% in bag	GLY LL
31	SmartStax Enlist	SSE	Cry1A.105 - Cry2Ab2 - Cry1F - Cry3Bb1 - Cry34Ab1 -	х	х	х	х	х	х	х			х	CEW NCR WBC WCR	5% in bag	GLY LL 2,4-D fops
			<i>Cry35Ab1</i> Cry1A.105 - Cry2Ab2 - Cry1F -											CEW NCD 1100		
32	SmartStax RIB Complete	SS SSRIB	Cry3Bb1 - Cry34Ab1 - Cry35Ab1	х	х	х	х	х	х	х			х	CEW NCR WBC WCR	5% in bag	GLY LL
33	SmartStax PRO Refuge Advanced	SSPro	Cry1A.105 - Cry2Ab2 - Cry1F- Cry3Bb1 - Cry34Ab1 -Cry35Ab1 - dvSnf7	х	х	х	х	х	х	х			x	CEW WBC	5% in bag	GLY LL
34	SmartStax PRO Enlist Refuge Advanced		Cry1A.105 - Cry2Ab2 - Cry1F- Cry3Bb1 - Cry34Ab1 - Cry35Ab1 - dvSnf7	х	х	x	x	x	х	х			х	CEW WBC	5% in bag	GLY LL 2,4-D fops
35	SmartStax PRO with RNAi Technology	SSPRORIB	Cry1A.105 - Cry2Ab2 - Cry1F- Cry3Bb1 - Cry34Ab1 - Cry35Ab1 - dvSnf7	х	х	х	х	х	х	х			х	CEW WBC	5% in bag	GLY LL
36	Trecepta	TRE,TRC	Cry1A.105 - Cry2Ab2 - Vip3A	х	х	х	x	х	х	х	х	х			5%	GLY
37	Trecepta RIB Complete	TRERIB TRCRIB	Cry1A.105 - Cry2Ab2 - Vip3A	х	х	х	х	х	х	х	х	х		ECB FAW SWCB	5% in bag	
38	TRIsect	CHR	Cry1F - mCry3A	х		х	Х	х	х	х			х	WBC WCR	20%	GLY LL
39	Viptera = AgrisureViptera 3220EZ	V	Cry1Ab - Cry1F - Vip3A	х	х	х	Х	х	х	х	х	х			5% in bag	GLY LL - check bag
40	Viptera Z3 = AgrisureViptera 3330EZ	VZ	Cry1Ab - Cry1A.105 - Cry2Ab2 - Vip3A	х	х	х	х	х	x	х	х	х			5% in bag	GLY LL - check bag
41	Vorceed Enlist	V	Cry1A.105 - Cry2Ab2 - Cry1F- Cry3Bb1 - Cry34Ab1 - Cry35Ab1 - dvSnf7	х	х	х	х	х	х	х			х	CEW NCR WBC	5% in bag	GLY LL 2,4-D fops
42	VT Double PRO	VT2P	Cry1A.105 - Cry2Ab2		х	х	х	х	х	х				CEW	5%	GLY
43	VT2P RIB Complete	VT2PRO VT2PRIB	Cry1A.105 - Cry2Ab2		x	x	x	x	X	x				CEW	5% in bag	GLY
44	VT TriplePRO	VT2FRIB	Cry1A.105 - Cry2Ab2 - <i>Cry3Bb1</i>		x	x	x	x	x	x			х	CEW NCR WCR	20%	GLY
F	ipici no	V 1 31°	GIJINITOS - GIYZNOZ - GIYSBOT	-	^	<u> </u>	^	Ļ	^				^	SEAN INCH ANCH	_0/0	021
45	VT3P RIB Complete	VT3PRIB	Cry1A.105 - Cry2Ab2 - <i>Cry3Bb1</i>		х	х	х	х	х	х			х	CEW NCR WCR	10% in bag	GLY

46	VT4Pro w/RNAi Tech.	VT4PRO	Cry1A.105 - Cry2Ab2 - Vip3A - Cry3Bb1 - dvSnf7	х	х	х	х	х	х	х	х	х	х		5% in bag	GLY
47	YieldGard Corn Borer	YGCB	Cry1Ab		Х	х			х	х				CEW	20%	GLY
48	YieldGard Rootworm	YGRW	Cry3Bb1										Х	NCR WCR	20%	GLY
49	YieldGard VT Triple	VT3	Cry1Ab - Cry3Bb1		х	х			х	х			Х	CEW NCR WCR	20%	GLY

# The OMD Index

The digestibility of nutrients in corn silage is paramount when determining nutritional value. Starch and NDF are responsible for much of the digestible energy in corn silage. In order to give dairy producers and nutritionist a tool to evaluate corn silage hybrids, we developed a new digestibility index, called the Organic Matter Digestibility Index (OMDI or just OMD), and is based on digestibility of protein, fat, NDF, and starch. The sum of which makes up approximately 86-88% of the organic matter in corn silage.

The OMD index represents the digestible portion of silage organic matter and is based on chemical analyses only. It does not predict dry matter intake or milk production, although numerous studies clearly show that digestibility of forage organic matter is directly related to lactation performance of dairy cows. The OMD index does not represent the absolute digestibility of silage organic matter, as this can be reliably determined only in experiments with live animals. But, OMD is representative of the potentially digestible organic matter of the whole plant and can be used to compare silage hybrids. Furthermore, simulation analyses using the Cornell Net Carbohydrate and Protein System (CNCPS v. 6.55; Cornell University, Ithaca, NY) show that OMD correlates reasonably well with model-predicted milk production of dairy cows fed a standard diet containing approx. 40% corn silage (dry matter basis).

### How is the OMD Index Used?

Feeding value of corn silage is mostly associated with digestibility of NDF or starch. A long-standing goal of PDMP is to create a single measure of silage nutritive value using several variables associated with digestibility. Traditional variables, crude protein (accounted for fiber-bound nitrogen), NDF, starch, lignin, and fat, are combined with digestibility determinations for NDF (FDMS NDFD30\*) and starch (IVSD; 4-hour, 1-mm grind). Once combined, these digestibility coefficients sum to predict OMD.

\* FDMS: In 2022 Cumberland Valley Analytical Services introduced a new in vitro fiber digestibility system, called Feed Degradation Modeling System (FDMS), to predict NDFD for all major forage classes, including fresh corn silage. We determined the relationship between FDMS NDFD30 and wet chemistry NDFD30 was strong enough to use FDMS NDFD30, and avoid the extra charge for wet chemistry NDFD30. Hence, FDMS NDFD30 will be used to calculate OMD. Hence, FDMS NDFD30 = 100

The OMD Index is calculated using the following equation: OMDI (%) = {[(crude protein – NDFCP) × 0.89] + (total fatty acids × 0.75) + (starch × IVSD  $\div$  100) + [(FDMS NDFom - lignin) × FDMS NDFD30  $\div$  100)]}  $\div$  [(crude protein – NDFCP) + total fatty acids + starch + (aNDFom – lignin)] × 100.

Where: OMDI (%) is Organic Matter Digestibility Index; crude protein, total fatty acids, starch, NDFCP (NDF-bound crude protein), aNDFom (ash-free basis, amylase-treated NDF), and lignin (ash-free) are expressed as % of corn silage dry matter; 0.89 is assumed (based on literature data) coefficient of digestibility of silage crude protein; 0.75 is assumed (based on literature data) coefficient of digestibility of silage total fatty acids; IVSD is starch digestibility (by wet chemistry at 4-hour and sample ground through a 1-mm sieve) expressed as % of starch; and FDMS NDFD30.

Use of OMDI: The OMD index is intended to represent the digestible portion of silage dry matter and is based on chemical analyses. OMD does not represent the absolute digestibility of silage organic matter, but it is representative of the potentially digestible organic matter and can be used when comparing silage hybrids. Simply put, the higher the OMD value, the higher the overall expected digestibility of the silage. OMD reflects the digestibility of key nutrients within the entire plant. Producers without carryover of silage should consider the interaction of OMD and DOM (digestible organic matter yield per acre) as yield of digestible organic matter will be equally as relevant as OMD.

### Conclusion

Organic matter digestibility is not a new measure. For years, researchers and nutritionists have used digestibility estimates to formulate rations for dairy cattle. Today, integrating these data is a useful practice to gauge silage value and match hybrid to farm needs. Put simply, OMD measures whole plant digestibility. Emphasis is on digestibility of all main nutrients. In the end, we hope OMD serves to facilitate discussion among producer, seed consultant, and dairy nutritionist as to which hybrids offer the best nutrient value for dairy cows.